

Power Quality Analyzers



In industry, healthcare, and business – in fact wherever electrical and electronic equipment is indispensable – power quality plays a critical role in maintaining continuity. Non-linear loads, switching, load changes and equipment problems can result in poor power quality. Poor power quality is not only costly in terms of wasted energy and unnecessary downtime, it's also dangerous and increases risk of equipment failure.

Fluke has an unrivalled range of power quality analyzers to help you maintain high-quality power systems. The tools give you the power to analyze every parameter, power-related event or anomaly faster, safer and in more detail than ever before.

Analyze your power network quickly

Features

	435	434	43B
Application	Three-phase		Single-phase
Inputs	4 voltage and 4 current (for 3 phases and neutral)		1 voltage and 1 current
Measurements	'		
Vrms, Arms, Hz, W, VAR, VA, PF, Cos φ (DPF), Crest Factors	•	•	•
Harmonics and THD (V,A,W), k-factor	•	•	•
Inter-harmonics	•	•	
kWh and kVARh, kVAh, demand interval	•	•	-
Flicker (Plt, Pst, PF5)	•	•	-
Unbalance	•	•	-
Mains signaling	•	Optional*	-
Recorder/AutoTrend	●/●	●/●	●/-
Logger	•	Optional*	-
System-Monitor (EN50160 compliance)	•	•	-
Real time scope/Phasor diagrams	●/●	●/●	●/-
Dips and swells/Half cycle based	●/●	●/●	●/-
Transient display	•	•	•
Inrush current	•	•	•
IEC61000-4-30, -4-7, -4-15 compliance	Class A	Class B	-
Built-in general purpose Scope and DMM	-	-	•
Memory (screens/data)	50/10	50/10	20 for screens and data
Memory size	16MB**	8 MB**	
FlukeView software and interface cable	•	•	Depending on configuration
Power Log Software	•	Optional*	-
EN61010 safety rating	600 V CAT IV/1000 V CAT III		600 V CAT III
Current clamps included	4 x i430 Flex	4 x i400S	i400S

^{*} Optional functionality can be added with Logger upgrade kit. For details see ordering information.

Fluke 43B

A choice of three configurations

	43Basic	43B	43Kit
i400s Current Clamp	•	•	•
SW43W FlukeView Software		•	•
OC4USB Serial Interface Adapter Cable (USB)		•	•
C120 Hard Case		•	•
VPS40 Voltage Probe		•	
Fluke 61 IR Thermometer		•	
VR101S Voltage Event Recorder			•

All configurations are delivered with test leads, probes, clips, battery pack, banana-to-BNC adapter and line voltage adapter/battery charger.

Check the Fluke web site for Technical Specifications and Application Notes with the Fluke power quality analyzers.

Fluke. Keeping your world up and running.™

Fluke (UK) Ltd.
52 Hurricane Way
Norwich
Norfolk
NR6 6JB
United Kingdom
Tel.: (020) 7942 0700
Fax: (020) 7942 0701
E-mail: industrial@uk.l

P.O. Box 9090 Everett, WA USA 98206

Fluke Europe B.V. P.O. Box 1186 5602 BD Eindhoven The Netherlands For more information call: In the U.S.A. (800) 443-5853 or Fax (42.5) 446-5116 In Europe/M-East/Africa +31 (0)40 2 675 200 or Fax +31 (0)40 2 675 222 In Canada (905) 890-7600 or Fax (905) 890-6866 From other countries +1 (425) 446-5500 or Fax +1 (425) 446-5116

Visit us on the worldwide web at:

www.fluke.co.uk

Visit us on the worldwide web at: **www.fluke.com**

© Copyright 2006, Fluke Corporation. All rights reserved. Printed in the Netherlands 04/06 Data subject to alteration without notice. Pub_ID: 11097-eng

^{**} Logger uses user-configurable shared memory.

430 Series Three-phase Power Quality Analyzers





Fluke 435

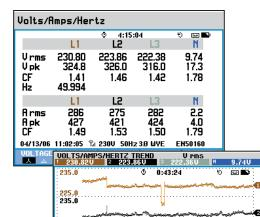








True RMS



AutoTrend automatically records all displayed parameters in the background.

30m

3Vm 2VIII IVIII %I 230V 50Hz 3Ø WYE EN50160 DR ZOOM ←> METER HOI

Pinpoint power quality problems faster, safer and in greater detail

The Fluke 435 and 434 three-phase power quality analyzers help you locate, predict, prevent and troubleshoot problems in power distribution systems. These easy-to-use handheld tools have many innovative features to give you the details to pinpoint problems faster and safer.

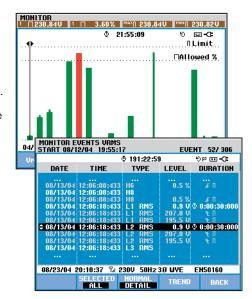
- Complete three-phase troubleshooting tool: measures virtually every power system parameter: voltage, current, frequency, power, power consumption (energy), unbalance and flicker, harmonics and inter-harmonics. Captures events like dips and swells, transients, interruptions and rapid voltage changes.
- The Fluke 435 features 0.1 percent voltage accuracy making it fully compliant with the IEC 61000-4-30 Class A standard
- · Logger: record the detail you need Detailed, user-configurable long-time recording gives you the MIN, MAX and AVG readings of up to 100 parameters on all 4 phases with selectable averaging time down to 0.5 seconds. Enough memory is available to record 400 parameters with 1 minute resolution for up to a month.
- Four channels: simultaneously measures voltage and current on all three phases and neutral.
- AutoScaling: easier trend analysis with automatic scaling of the vertical axis you will always use the full display to view the waveforms.
- Automatic transient display: captures up to 40 dips, swells, interruptions or transients automatically.
- Meets the stringent 600 V CAT IV, 1000 V CAT III safety standard required for measurements at the service entrance.
- Rugged, handheld instrument operates for more than 7 hours on included rechargeable NiMH battery pack. Menu-driven interface simplifies operation.
- · Extensive data analysis possibilities. Cursors and zoom can be used 'live' while taking the measurements, or 'offline' on stored measurement data. The stored measurements can also be transferred to a PC with FlukeView software (included with Fluke 435 and 434).
- The Fluke 435 comes with Power log software to analyse recorded data and to create reports.
- · Complete package includes everything to get started: 4 current clamps, 4 flex clamps with Fluke 435, 5 voltage test leads and clips, line adapter/battery charger and hard case.
- Complies with IEC 61000-4-30 measurement standards.

AutoTrend - Quickly see the trend

Unique AutoTrend gives you fast insight into changes over time. Every displayed reading is automatically and continuously recorded without having to set up threshold levels or interval times, or having to manually start the process. You can quickly view trends in voltage, current, frequency, power, harmonics or flicker on all three phases plus neutral. And you can analyze the trends using the cursors and zoom function - even while background recording continues.

SystemMonitor - Check performance against EN50160 with ease

With a single push of a button, the unique System-Monitor gives you an overview of power system performance, and checks the compliance of incoming power to EN50160 limits or to your own custom specifications. The overview is shown on a single screen, with color-coded bars clearly indicating which parameters fall outside the limits.



The System-Monitor overview screen gives instant insight into whether the voltage, harmonics, flicker, frequency and the number of dips and swells fall outside the set limits. A detailed list is given of all events falling outside the set limits.



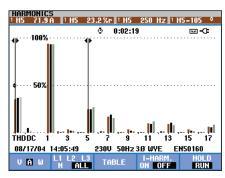


Logger					
		© 744:28:	ნ ⊠-0:		
	L1	L2	L3	N.	^
Vrms	230.83	223.86	222.38	9.76	
	L1	L5	L3	N	Ш
Arms	286	275	282	2.2	Ш
	L1	L5	L3	N.	Ш
Hz	50.004				Ш
	L1	L2	L3	Total	Ш
k₩	64.7	58.9	62.1	185.6	
04/13/06	14:38:05	230V 50H	z 3.0' WYE	EN50160	
PREV. *		TREND	EVENT: 31	S OPEN Menu.	

Logging function allows you to customize measurement selections and provides instantaneous analysis of user-selectable parameters.

POWER & ENERGY				
	FULL	© 0:08:		⊠- ¢:
	L1	L5	L3	Total
kU kVA kVAR PF Cos¤	8.65 8.79 \$ 1.60 0.98 0.99	21.29 22.11 \$ 5.96 0.96 0.97	22.53 22.60 ± 1.75 1.00 1.00	52.47 53.28 \$ 9.30 0.98
kUh kVAh kVARh	0.288 0.293 0.053	0.709 0.737 0.198	0.751 0.753 0.058	1.749 1.776 0.310
START 08/19/04 15:44:24		•		
	PULSE CHT ON OFF	CLOSE Energy		RESET ENERGY

Measure and record power (W), VA and VARs. The 434 adds the ability to record energy consumption.



Track harmonics up to the 50th, and measure and record THD in accordance with IEC61000-4-7 requirements



Fluke 435 with flex clamps

Included Accessories

Hard carrying case C430 (434)/ Water-tight hard case with rollers C435 (435) 4 current clamps, i400s, CAT IV 600 V 4 current clamps, i430-Flex-4pk, CAT IV 600 V (435) 5 Test leads, 4black, 1 green Battery Charger Eliminator, BC430 FlukeView Software, SW43W Power Log Software (435) Optical Cable for USB , OC4USB Color localization set, WC100 Getting Started printed User Manual (CD-ROM)

Ordering in	nformation
Fluke 435	Power Quality Analyzer
	(three-phase) with
	Logger Function
Fluke 434	Power Quality Analyzer
	(three-phase)
Fluke 434Kit	Logger Upgrade Kit: Adds
	the Logger Function of the
	435 to the 434
OC4USB	Serial Interface
	Adapter/Cable (USB)
I5SPQ3	Set of 3, 5A AC
	current clamp
I430-flex-4pk	set of 4, 3000 A
	flexclamps
PM9080	Serial Interface
	Adapter/Cable (RS232)
SW43W	FlukeView Software
GPS430	GPS sync module

for 430 Series

Specifications

(Check the Fluke web for detailed specifications)

Inputs	Number of inputs	4 voltage and current (3 phases + neut	ral)	
	Maximum input voltage	1000 Vrms (6kV Peak)		
	Maximum sampling speed	200 kS/s on each channel simultaneou	sly	
		Measurement range	Accuracy	
Volt/Amps/Hertz	Vrms (AC+DC)	11000 V	± 0.1% of nominal voltage	
	Vpk	11400 V	5% of Vnom	
	Crest factor, voltage	1.0 > 2.8	± 5%	
	Arms (AC+DC)	020,000 A	± 0.5% ± 5 counts	
	Apeak	0 - 5500 A	5%	
	Crest factor, A	1 10	± 5%	
	Hz 50Hz nominal	42.50 57.50 Hz	± 0.01Hz	
Dips and swells	Vrms (AC+DC) 2	0.0%100% of Vnom	± 0.2% of nominal voltage	
	Arms (AC+DC) 2	0 20,000 A ¹	± 1% ± 5 counts	
Harmonics	Harmonic (interharmonic) (n)	DC, 150; (Off, 149) measured according to IEC 61000-4-7		
	Vrms	0.0 1000 V	± 0.05% of nominal voltage	
	Arms	0.0 4000 mV x clamp scaling	± 5% ± 5 counts	
	Watts	depends clamp scaling and voltage	± 5% ± n x 2% or reading, ± 10 counts	
	DC voltage	0.0 1000 V	± 0.2% of nominal voltage	
	THD	0.0 100.0 %	± 2.5% V and A (± 5% Wat	
	Hz	0 3500 Hz	± 1 Hz	
	Phase angle	-360° +360°	± n x 1.5°	
Power and Energy	Watt, VA, VAR	1.0 20.00 MVA	± 1% ± counts	
	kWh, kVAh, kVARh	00.00200.0 GVAh ¹	± 1.5% ± 10 counts	
	Power Factor/ Cos φ / DPF	01	± 0.03	
Flicker	Pst (1 min), Pst, Plt, PF5	0.00 20.00	±5%	
Unbalance	Volts	0.0 5.0%	± 0.5%	
	Current	0.0 20%	± 1%	
Transient capture	Volts	± 6000 V	± 2.5% of Vrms	
	Minimum detect duration	5 μs (200 kS/s sampling)		
Inrush mode	Arms (AC+DC)	0.000 20.00 kA1	± 1% of meas ± 5 counts	
	Inrush duration (selectable)	7.5 s 30 min	± 20 ms (Fnom = 50 Hz)	
AutoTrend recording	Sampling	5 readings/sec continous sampling per channel		
	Memory	1800 min, max and avg points for each reading		
	Recording time	Up to 450 days		
	Zoom	Up to 12x horizontal zoom		
Memory	Screens & data	50, shared memory divided between logging, screens and data sets		
Standards	Measurement methods used	IEC61000-4-30 class A; EN50160; IEC 61000-4-15; IEC 61000-4-7		

The advanced functions Interharmonics, Energy, Transients and Inrush are optional for the Fluke 433 and standard available on the Fluke 434.

Battery life: > 7 hours with rechargeable NiMH (installed); Battery charging time: 4 hours typical Safety: EN61010-1 (2nd edition) pollution degree 2; 1000 V CAT III / 600 V CAT IV Case: Rugged, shock proof with integrated protective holster, IP51 (drip and dust proof) Shock: 30 g; Vibration: 3g according to MIL-PRF-28800F Class 2 Operating temperature: 0°C to +50°C Operating temperature: 0°C to +50°C Size (HxWxD): 256 mm x 169 mm x 64 mm; Weight: 1.1 kg Three Years Warranty

 $^{^{\}rm l}$ depending clamp scaling $^{\rm 2}$ Value is measured over 1 cycle, commencing at a fundamental zero crossing, and refreshed each half-cycle